


ENTSOG AS4 Profile





3 <u>Disclaimer</u>

- 4 This document only provides specific technical information given for indicative purposes
- only and, as such, it is subject to further modifications. The information contained in the
- 6 document is non-exhaustive and non-contractual in nature and subject to the completion
- 7 of the applicable process foreseen for the approval of the EU Regulation embedding the
- 8 Network Code on Interoperability and Data Exchange.
- 9 No warranty is given by ENTSOG in respect of any information so provided, including its
- 10 further modifications. ENTSOG shall not be liable for any costs, damages and/or other
- losses that are suffered or incurred by any third party in consequence of any use of -or
- 12 reliance on- the information hereby provided.



13	Table of contents	
14	1 Introduction	5
15	2 AS4 Profile	6
16	2.1 AS4 and Conformance Profiles	6
17	2.1.1 AS4 Standard	6
18	2.1.2 AS4 ebHandler Conformance Profile	6
19	2.2 ENTSOG AS4 ebHandler Feature Set	
20	2.2.1 Messaging Model	7
21	2.2.2 Message Pulling and Partitioning	8
22	2.2.3 Message Packaging	9
23	2.2.3.1 UserMessage	9
24	2.2.3.2 Payloads	10
25	2.2.3.3 Message Compression	10
26	2.2.4 Error Handling	10
27	2.2.5 Reliable Messaging and Reception Awareness	11
28	2.2.6 Security	11
29	2.2.6.1 Transport Layer Security	12
30	2.2.6.2 Message Layer Security	13
31	2.2.7 Networking	14
32	2.2.8 Configuration Management	14
33	2.3 Usage Profile	15
34	2.3.1 Message Packaging	15
35	2.3.1.1 Party Identification	15
36	2.3.1.2 Business Process Alignment	16
37	2.3.1.2.1 Service	16
38	2.3.1.2.2 Action	17
39	2.3.1.2.3 Role	17
40	2.3.1.2.4 ENTSOG AS4 Mapping Table	17
41	2.3.1.3 Message Correlation	18
42	2.3.2 Agreements	19
43	2.3.3 MPC	20



44		2.3.4 Securi	ty	20
45		2.3.4.1	Network Layer Security	20
46		2.3.4.2	Transport Layer Security	20
47		2.3.4.3	Message Layer Security	21
48		2.3.4.4	Certificates and Public Key Infrastructure	21
49		2.3.4.5	Certificate Profile	22
50		2.3.4.5.1	Key Size	22
51		2.3.4.5.2	Key Algorithm	22
52		2.3.4.5.3	Naming	23
53		2.3.4.5.4	Certificate Body	23
54		2.3.4.5.5	Extensions Signing and Encryption End Entities	24
55		2.3.4.5.6	Extended Key Usage	25
56		2.3.4.5.7	Certificate Lifetime	25
57		2.3.5 Messa	ge Payload and Flow Profile	26
58		2.3.6 Test Se	ervice	27
59	59 2.3.7 Enviro		nments	27
60	3	3 Example		28
61	4	4 Revision History		30
62	5	References		36
63				



1 Introduction

64

65

66

67

68 69

70

71

72

73

78

79

80

81

82

83

84

85 86

87

88

89

90

91 92 COMMISSION REGULATION (EU) 2015/703 of 30 April 2015 establishing a network code on interoperability and data exchange rules published on 30 April 2015 by the European Commission (EC) specifies that "The following common data exchange solutions shall be used [for the communication] protocol: AS4" [CR2015/703]. This document defines an ENTSOG AS4 Profile that aims to support cross-enterprise collaboration in the gas sector using secure and reliable exchange of business documents based on the AS4 standard [AS4]. This is done by providing an ENTSOG AS4 ebHandler profile and a usage profile for the AS4 communication protocol that allow actors in the gas sector to deploy AS4 communication platforms in a consistent and interoperable way.

- 74 The ENTSOG AS4 Profile has been validated successfully during a Proof of Concept test that 75 took place from May to July 2014 between 7 parties. The outcome was presented on a 76 workshop in Brussels on September 9th 2014.
- 77 The main goals of this profile are to:
 - Support exchange of EDIG@S XML documents and other payloads.
 - Support business processes of Transmission System Operators for gas, such as Capacity Allocation Mechanism [CAM] and Nomination [NOM], as well as future business processes.
 - Leverage experience gained with other B2B protocols in the gas sector, such as AS2 as described in the EASEE-gas implementation guide [EGMTP].
 - Provide security guidance based on state-of-the-art best practices, following recommendations for "near term" (defined as "at least ten years") future system use [ENISAAKSP].
 - Provide suppliers of AS4-enabled B2B communication solutions with guidance regarding the required AS4 functionality.

This profile adopts document conventions common in technical specifications for Internet protocols and data formats. The key words "MUST", "MUST NOT", "REQUIRED", "SHALL", "SHALL", "NOT", "SHOULD", "SHOULD NOT", "RECOMMENDED", "MAY", and "OPTIONAL" in this document are to be interpreted as described in [RFC2119].



2 AS4 Profile

- This specification defines the ENTSOG AS4 profile as the selection of a specific conformance
- 95 profile of the AS4 standard [AS4], which is profiled further for increased consistency and
- 96 ease of configuration, and an AS4 Usage Profile that defines how to use a compliant
- 97 implementation for gas industry document exchange. Section 2.1 describes the AS4
- 98 ebHandler Conformance Profile, of which this profile is an extended subset. Section 2.2
- 99 describes the feature set that conformant products are REQUIRED to support. Section 2.3 is
- a usage guide that describes configuration and deployment options for conformant
- 101 products.

93

102 2.1 AS4 and Conformance Profiles

103 2.1.1 AS4 Standard

- 104 This ENTSOG AS4 profile is based on the AS4 Profile of ebMS 3.0 Version 1.0. OASIS Standard
- 105 [AS4]. AS4 itself is based on other standards, in particular on OASIS ebXML Messaging
- 106 Services Version 3.0: Part 1, Core Features OASIS Standard [EBMS3], which in turn is based
- on various Web Services specifications.
- 108 The OASIS Technical Committee responsible for maintaining the AS4, ebMS 3.0 Core and
- other related specifications is tracking and resolving issues in the specifications, which it
- intends to publish as a consolidated Specification Errata. Implementations of the ENTSOG
- 111 AS4 Profile SHOULD track and implement resolutions at https://tools.oasis-
- 112 open.org/issues/browse/EBXMLMSG.

113 2.1.2 AS4 ebHandler Conformance Profile

- 114 The AS4 standard [AS4] defines multiple conformance profiles, which define specific
- functional subsets of the version 3.0 ebXML Messaging, Core Specification [EBMS3]. A
- conformance profile corresponds to a class of compliant applications. This version of the
- 117 ENTSOG AS4 Profile is based on an extended subset of the AS4 ebHandler Conformance
- 118 **Profile** and a Usage Profile. It aims to support business processes such as Capacity Allocation
- 119 Mechanism [CAM] and Nomination [NOM], in which documents are to be transmitted
- securely and reliably to Receivers with a minimal delay.

121 2.2 ENTSOG AS4 ebHandler Feature Set

- The ENTSOG AS4 feature set is, with some exceptions, a subset of the feature set of the AS4
- 123 ebHandler Conformance Profile. This section selects specific options in situations where the
- 124 AS4 ebHandler provides more than one option. This section is addressed to providers of AS4
- products and can be used as a checklist of features to be provided in AS4 products. The
- structure of this chapter mirrors the structure of the ebMS3 Core Specification [EBMS3].
- 127 Compared to the AS4 ebHandler Conformance Profile, this profile adds, or updates, some
- 128 functionality:



- There is an added recommendation to support the Two Way Message Exchange Pattern (MEP) (cf. section 2.2.1).
- Transport Layer Security processing, if handled in the AS4 handler, is profiled (cf. section 2.2.6.1).
 - Algorithms specified for securing messages at the Message Layer are updated to current guidelines (cf. section 2.2.6.2).
- 135 It also relaxes some requirements:

136

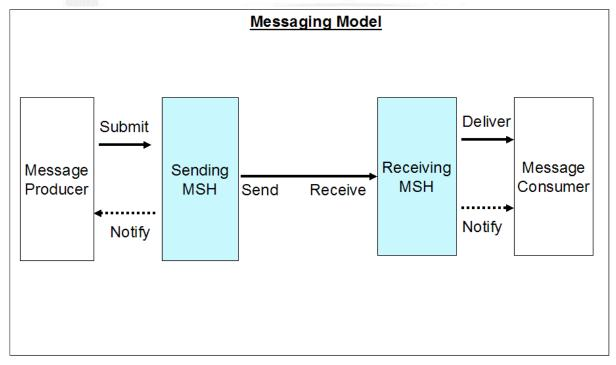
137

142

- Support for Pull mode in AS4 will only be REQUIRED when business processes determine that Pull mode exchanges are necessary (cf. section 2.2.2).
- All payloads are exchanged in separate MIME parts (cf. section 2.2.3.2).
- Asynchronous reporting of receipts and errors is not REQUIRED (cf. sections 2.2.4,
 2.2.5).
- WS-Security support is limited to the X.509 Token Profile (cf. section 2.2.6.2).

2.2.1 Messaging Model

- 143 This profile constrains the channel bindings of message exchanges between two AS4
- Message Service Handlers (MSHs), one of which acts as Sending MSH and the other as the
- 145 Receiving MSH. The following diagram (from [EBMS3]) shows the various actors and
- 146 operations in message exchange:



147148

Figure 1 AS4 Messaging Model



- 149 Business applications or middleware, acting as *Producer*, *Submit* message content and
- 150 metadata to the Sending MSH, which packages this content and sends it to the Receiving
- MSH of the business partner, which in turn *Delivers* the message to another business
- application that *Consumes* the message content and metadata. Subject to configuration,
- 153 Sending and Receiving MSH may *Notify Producer* or *Consumer* of particular events. Note that
- there is a difference between Sender and Initiator. For **Push** exchanges, the Sending MSH
- initiates the transmission of the message. For **Pull** exchanges, the transmission is initiated by
- the Receiving MSH.
- 157 The AS4 ebHandler Conformance Profile is the AS4 conformance profile that provides
- 158 support for Sending and Receiving roles using **Push** channel bindings. Support is REQUIRED
- 159 for the following Message Exchange Pattern:
- One Way / Push
- 161 For **PMode.MEP**, support is therefore REQUIRED for the following values:
- http://docs.oasis-open.org/ebxml-msg/ebms/v3.0/ns/core/200704/oneWay
- 163 While the AS4 ebHandler does not require support for the Two-Way MEP, support for this
- MEP may be added in future versions of this ENTSOG AS4 profile (see section 2.3.1.3). A
- message handler that supports Two Way MEPs allows the Producer submitting a message
- unit to set the optional RefToMessageId element in the MessageInfo section in support of
- request-response exchanges. For **PMode.MEP**, support is therefore RECOMMENDED for the
- 168 following value:
- http://docs.oasis-open.org/ebxml-msg/ebms/v3.0/ns/core/200704/twoWay
- 170 For **PMode.MEPbinding**, support is REQUIRED for:
- http://docs.oasis-open.org/ebxml-msg/ebms/v3.0/ns/core/200704/push
- Note that these values are identifiers only and do not resolve to content on the OASIS site.
- 173 2.2.2 Message Pulling and Partitioning
- Business processes currently under consideration for this version of this profile are time-
- critical and considered only supported by the **Push** channel binding, because it allows the
- 176 Sender to control the timing of transmission of the message. Future versions of this profile
- 177 MAY also support business processes with less time-critical timing requirements. These
- future uses could benefit from the ebMS3 **Pull** feature. For **PMode.MEPbinding**, applications
- 179 SHOULD therefore also support:
- http://docs.oasis-open.org/ebxml-msg/ebms/v3.0/ns/core/200704/pull
- 181 This allows implementations of this profile to also support the following Message Exchange
- 182 Patterns:
- *One Way / Pull*
- Two Way / Push-and-Pull



● Two Way / Pull-and-Push

186

190

194 195

196

197

198

199

200201

- Two Way / Pull-and-Pull
- Note that any compliant AS4 ebHandler is REQUIRED to support the first of these options.
- 188 That requirement is relaxed in this profile. The other three options combine Two Way
- exchanges (see section 2.2.1) with the **Pull** feature.

2.2.3 Message Packaging

- 191 The AS4 message structure (see Figure 2) provides a standard message header that
- addresses B2B requirements and offers a flexible packaging mechanism based on SOAP and
- 193 MIME enveloping. Dashed line style is used for optional message components.




Figure 2 AS4 Message Structure

2.2.3.1 UserMessage

AS4 defines the ebMS3 **Messaging** SOAP header, which envelopes **UserMessage** XML structures, which provide business metadata to exchanged payloads. In AS4, ebMS3 messages other than receipts or errors carry a single **UserMessage**. The ENTSOG AS4 profile follows the AS4 ebHandler Conformance Profile in requiring full configurability for "General" and "BusinessInfo" P-Mode parameters as per sections 2.1.3.1 and 2.1.3.3 of [AS4].



- 202 A compliant product MUST allow the Producer, when submitting messages, to set a value for
- 203 **AgreementRef**, to select a particular PMode.
- 204 It MUST be able to send and receive messages in which the optional *pmode* attribute of
- 205 **AgreementRef** is not set.
- The ebMS3 and AS4 specifications do not constrain the value of **MessageId** beyond
- 207 conformance to the Internet Message Format [RFC2822], which requires the value to be
- 208 unique. It is RECOMMENDED that the value be universally unique. Products can do this by
- 209 including a UUID string in the id-left part of the identifier set using randomly (or pseudo-
- 210 randomly) chosen values.
- 211 As in the AS4 ebHandler profile, support for **MessageProperties** is REQUIRED in this profile.
- 212 **2.2.3.2** Payloads
- 213 Section 5.1.1 of the ebMS3 Core Specification [EBMS3] requires implementations to process
- both non-multipart (simple SOAP) messages and multipart (SOAP-with-attachments)
- 215 messages, and this is a requirement for the AS4 ebHandler Conformance Profile. Due to the
- 216 mandatory use of AS4 compression in this profile (see section 2.2.3.3), XML payloads are
- 217 converted to binary data, which is carried in separate MIME parts and not in the SOAP Body.
- 218 AS4 messages based on this profile always have an empty SOAP Body.
- 219 The ebMS3 mechanism of supporting "external" payloads via hyperlink references (as
- mentioned in section 5.2.2.12 of [EBMS3]) MUST NOT be used.
- 221 2.2.3.3 Message Compression
- The AS4 specification defines payload compression as one of its additional features. Payload
- compression is a useful feature for many content types, including XML content.
- The parameter **PMode[1].PayloadService.CompressionType** MUST be set to the
- value *application/gzip*. (Note that GZIP is the only compression type currently
- supported in AS4).
- 227 Mandatory use of compression is consistent with current practices for gas B2B data
- exchange, such as the EASEE-gas AS2 profile [EGMTP]. Compressed payloads are in separate
- 229 MIME parts.
- 230 2.2.4 Error Handling
- 231 This profile specifies that errors MUST be reported and transmitted synchronously to the
- 232 Sender and SHOULD be reported to the Consumer.
- The parameter **PMode[1].ErrorHandling.Report.AsResponse** MUST be set to the value *true*.
- The parameter **PMode[1].ErrorHandling.Report.ProcessErrorNotifyConsumer**SHOULD be set to the value *true*.



242243

247

248

249250

260

261

2.2.5 Reliable Messaging and Reception Awareness

- This profile specifies that non-repudiation receipts MUST be sent synchronously for each message type.
- The parameter **PMode[1].Security.SendReceipt.NonRepudiation** MUST be set to the value *true*.
 - The parameter PMode[1].Security.SendReceipt.ReplyPattern MUST be set to the value Response.
- This profile requires the use of the AS4 Reception Awareness feature. This feature provides a built-in *Retry* mechanism that can help overcome temporary network or other issues and detection of message duplicates.
 - The parameter **PMode[1].ReceptionAwareness** MUST be set to *true*.
 - The parameter **PMode[1].ReceptionAwareness.Retry** MUST be set to *true*.
 - The parameter **PMode[1].ReceptionAwareness.DuplicateDetection** MUST be set to *true*.
- The parameters **PMode[1].ReceptionAwareness.Retry.Parameters** and related **PMode[1].ReceptionAwareness.DuplicateDetection.Parameters** are sets of parameters
- 253 configuring retries and duplicate detection. These parameters are not fully specified in [AS4]
- and implementation-dependent. Products MUST support configuration of parameters for
- 255 retries and duplicate detection.
- 256 Reception awareness errors generated by the Sender MUST be reported to the Submitting application:
- The parameter **PMode[1].ErrorHandling.Report.MissingReceiptNotifyProducer**259 MUST be set to *true*.
 - The parameter **PMode[1].ErrorHandling.Report.SenderErrorsTo** MUST NOT be set. There is no support for reporting sender errors to a third party.

262 2.2.6 Security

- AS4 message exchanges can be secured at multiple communication layers: the network
- layer, the transport layer, the message layer and the payload layer. The first and last of these
- are not normally handled by B2B communication software and therefore out of scope for
- this section. Transport layer security is addressed, even though its functionality MAY be
- offloaded to another infrastructure component.
- This section provides parameter settings based on multiple published sets of best practices.
- 269 It is noted that after publication of this document, vulnerabilities may be discovered in the
- 270 security algorithms, formats and exchange protocols specified in this section. Such
- 271 discoveries SHOULD lead to revisions to this specification.



272 2.2.6.1 Transport Layer Security

276

277

278

279

280

281

282

283

284

285

286287

288

289

290

291

292

293

294

295

296

297

- When using AS4, Transport Layer Security (TLS) is an option to provide message
 confidentiality and authentication. Server authentication, using a server certificate, allows
 the client to make sure the HTTPS connection is set up with the right server.
 - When a message is pushed, the Sender authenticates Recipient's server to which the message is pushed
 - When a message is pulled, the Receiver authenticates Sender's server from which the message is pulled

Guidance on the use of Transport Layer Security is published in the ENISA Algorithms, Key Sizes and Parameters Report 2013 [ENISAAKSP] and in a Mindest-standard of the Federal Office for Information Security (BSI) [BSITLS]. If TLS is handled by the AS4 message handler (and not offloaded to some infrastructure component), then:

- It MUST be possible to configure the accepted TLS version(s) in the AS4 message handler. The ENISA and BSI reports state that TLS 1.0 and TLS 1.1 SHOULD NOT be used in new applications. Older version such as SSL 2.0 [RFC6176] and SSL 3.0 MUST NOT be used. Products compliant with this profile MUST therefore support TLS 1.2 [RFC5246].
- It MUST be possible to configure accepted TLS cipher suites in the AS4 message
 handler. IANA publishes a list of TLS cipher suites [TLSSP], only a subset of which the
 ENISA Report considers future-proof (see [ENISAAKSP], section 5.1.2). Products MUST
 support cipher suites included in this subset. Vendors MUST add support for newer,
 safer cipher suites, as and when such suites are published by IANA/IETF.
- Support for SSL 3.0 and for cipher suites that are not currently considered secure SHOULD be disabled by default.
- Perfect Forward Secrecy, which is REQUIRED in [BSITLS], is supported by the TLS_ECDHE_* and TLS_DHE_* cipher suites, which SHOULD be supported.
- 298 If TLS is not handled by the AS4 message handler, but by another component, these 299 requirements are to be addressed by that component (see section 2.3.4.2).
- 300 Transport Layer client authentication authenticates the Sender (when used with the Push
- 301 MEP binding) or Receiver (when used with Pull). Since this profile uses WS-Security for
- message authentication (see section 2.2.6.2), the use of client authentication at the
- 303 Transport Layer can be considered redundant. Whether or not client authentication is to be
- 304 used depends on the deployment environment (see section 2.3.4.2). To support
- 305 deployments that do require client authentication, products MUST allow Transport Layer
- 306 client authentication to be configured for an AS4 HTTPS endpoint.



307 **2.2.6.2 Message Layer Security**

311

312

329

330

331

332

337

338

339 340

341

To provide message layer protection for AS4 messages, this profile REQUIRES the use of the following Web Services Security version 1.1.1 OASIS Standards, profiled in ebMS3.0 [EBMS3] and AS4 [AS4]:

- Web Services Security SOAP Message Security [WSSSMS].
- Web Services Security X.509 Certificate Token Profile [WSSX509].
- Web Services Security SOAP Message with Attachments (SwA) Profile [WSSSWA].
- The X.509 Certificate Token Profile supports signing and encryption of AS4 messages. This
- 315 profile REQUIRES the use of X.509 tokens for message signing and encryption, for all AS4
- exchanges. This is consistent with current practice in the gas sector, as specified in the
- 317 EASEE-gas AS2 profile [EGMTP]. The AS4 option of using Username Tokens, which is
- 318 supported in the AS4 ebHandler Conformance Profile, MUST NOT be used.
- 319 AS4 message signing is based on the W3C XML Signature recommendation. AS4 can be
- 320 configured to use specific digest and signature algorithms based on identifiers defined in this
- recommendation. At the time of publication of the AS4 standard [AS4], the current version
- of W3C XML Signature was the June 2008, XML Signature, Second Edition specification
- 323 [XMLDSIG]. The current version is the April 2013, Version 1.1 specification [XMLDSIG1],
- which defines important new algorithm identifiers, including identifiers for SHA2, and
- deprecates SHA1, in line with guidance from ENISA [ENISAAKSP].
- 326 This ENTSOG AS4 profile uses the following AS4 parameters and values:
- The **PMode[1].Security.X509.Sign** parameter MUST be set in accordance with section 5.1.4 and 5.1.5 of [AS4].
 - The PMode[1].Security.X509.Signature.HashFunction parameter MUST be set to http://www.w3.org/2001/04/xmlenc#sha256.
 - The **PMode[1].Security.X509.Signature.Algorithm** parameter MUST be set to http://www.w3.org/2001/04/xmldsig-more#rsa-sha256.
- This anticipates an update to the AS4 specification to reference this newer specification that has been identified as part of the OASIS AS4 maintenance work.
- For encryption, WS-Security leverages the W3C XML Encryption recommendation. The following AS4 configuration options configure this feature:
 - The **PMode[1].Security. X509.Encryption.Encrypt** parameter MUST be set in accordance with section 5.1.6 and 5.1.7 of [AS4].
 - The parameter **PMode[1].Security.X509.Encryption.Algorithm** MUST be set to http://www.w3.org/2009/xmlenc11#aes128-gcm. This is the algorithm used as value for the Algorithm attribute of xenc:EncryptionMethod on xenc:EncryptedData.
- AS4 also references an older version of XML Encryption than the current one ([XMLENC] instead of [XMLENC1]). However, the AES 128 algorithm [AES] was already referenced in that



- earlier version. AES is fully consistent with current recommendations for "near term" future system use [ENISAAKSP]. However, the newer W3C specification recommends AES GCM strongly over any CBC block encryption algorithms.
- Key Transport algorithms are public key encryption algorithms especially specified for encrypting and decrypting keys, such as symmetric keys used for encryption of message content. No parameter is defined to support configuration of key transport in [EBMS3]. Implementations are RECOMMENDED to support the following algorithms:
- For encryption method algorithm, http://www.w3.org/2009/xmlenc11#rsa-oaep.

 This is the algorithm used as value for the Algorithm attribute of xenc:EncryptionMethod on xenc:EncryptedKey.
 - As mask generation function, http://www.w3.org/2009/xmlenc11#mgf1sha256. This is the algorithm used as value for the Algorithm attribute of xenc:EncryptionMethod.
 - As digest generation function, http://www.w3.org/2001/04/xmlenc#sha256. This is the algorithm used as value for the Algorithm attribute on ds:DigestMethod in xenc:EncryptionMethod.

2.2.7 Networking

354 355

356

357 358

359

360

- 361 AS4 communication products compliant with this profile MUST support both IPv4 and IPv6
- and MUST be able to connect using either IP4 or IPv6. To support transition from IPv4 to
- 363 IPv6, products SHOULD support the "happy eyeballs" requirements defined in [RFC6555].

364 2.2.8 Configuration Management

- 365 ENTSOG has identified a requirement for automated exchange and management of AS4
- 366 configuration data in order to allow parties to negotiate and automate updates to AS4
- configurations using the exchange of AS4 messages. The main initial requirement is the
- automated exchange of X.509 certificates. As a prerequisite for an anticipated future
- agreement update protocol specification for AS4, AS4 products MUST provide an Application
- 370 Programming Interface (API) to create, read, update and delete AS4 configuration data,
- including Processing Mode definitions and X.509 certificates used for AS4 message
- 372 exchanges. In this version of this Usage Profile the API and associated data formats are not
- 373 required to follow any standard.
- 374 Based on the ENTSOG requirement, an XML schema for Agreement Updates [AU] has been
- 375 submitted to the OASIS ebCore Technical Committee for standardization. This proposal is
- 376 similar to, but different from, earlier work in the IETF defining a Certificate Exchange
- 377 Message for EDIINT [CEM]. The final outcome of standardisation is not yet available and the
- 378 XML schema in any future OASIS specification may differ in incompatible ways from the
- 379 submitted draft. In this version of this Usage Profile, AS4 products are therefore NOT
- 380 REQUIRED to implement the draft.



381 2.3 Usage Profile

- 382 This section contains implementation guidelines that specify how products that comply with
- 383 the requirements of the ENTSOG AS4 ebHandler (section 2.2) SHOULD be configured and
- deployed. This is similar to the concept of Usage Agreements in section 5 of [AS4] as it does
- not constrain how AS4 products are implemented, but rather how they are configured and
- used. The audience for this section are operators/administrators of AS4 products and B2B
- integration project teams. The structure of this chapter also partly mirrors the structure of
- 388 [EBMS3], and furthermore covers some aspects outside core pure B2B messaging
- 389 functionality.

390

403

405

406

407

408

409

410 411

412

2.3.1 Message Packaging

This usage profile constrains values for several elements in the AS4 message header.

392 2.3.1.1 Party Identification

- 393 When exchanging messages in compliance with this profile, parties registered in the ENTSOG
- 394 Energy Identification Coding Scheme (EIC) for natural gas transmission MUST be identified
- using the appropriate EIC Code [EIC]. Entities that do not have an EIC code and need to use
- this profile MUST contact ENTSOG or their local issuing office (LIO) and request an EIC code.
- 397 This value MUST be used as the content for the **PMode.Initiator.Party** and
- 398 **PMode.Responder.Party** processing mode parameters, which AS4 message handlers use to
- 399 populate the UserMessage/PartyInfo/{From|to}/PartyId elements.
- 400 Note that AS4 party identifiers identify the communication partner. The communication
- 401 partner may be:
- 402 1. The entity involved in the business transaction
 - 2. A third party providing B2B communication services for other entities
- In the second case, there are two options for setting the P-Mode parameters:
 - 1. The communication partner may *impersonate* the business entity. In this case the AS4 **Party** identifier is the identifier of the business entity.
 - 2. The business entity may explicitly delegate message processing to the communication partner. In this case the AS4 Party identifier is the identifier of the communication partner. Note that, when used to exchange EDIG@S documents, in this case the AS4 party identifier will differ from the value of the EDIG@S {issuer/recipient}_MarketParticipant.identification elements, as the latter refer to the business partner.
- 413 Parties MAY use third party communication providers for AS4 communication. Such
- 414 providers MAY use either the impersonation or delegation model, subject to approval by the
- 415 business transaction partner.
- 416 The AS4 processing layer will validate the identifiers of Sender and Receiver specified in the
- 417 ebMS3 headers against P-Mode configurations. This involves the validation of message
- 418 signatures against configured X.509 certificates. In case of delegation, the X.509 certificates



- used at the AS4 level relate to the communication partners rather than to business partners
- on whose behalf the messages are exchanged. The exchanged payloads (EDIG@S or other)
- 421 typically also reference sending and receiving business entities. The responsibility of
- determining the validity of implied delegation relations between business document layer
- 423 entities and entities at the AS4 layer is not in scope for the AS4 message handler, but
- 424 SHOULD be addressed in business applications or integration middleware.
- In AS4, it is possible to qualify the Party identifier value using a Party type attribute. EIC code
- 426 values are sufficiently distinct from other codes to not require disambiguation, and this
- 427 profile does not support other identifier types. Therefore, the type attribute MUST NOT be
- 428 used.

429 2.3.1.2 Business Process Alignment

- 430 Several mandatory headers in AS4 serve to carry metadata to align a message exchange to a
- 431 business process or to a technical service.

432 **2.3.1.2.1** Service

- The Service and Action header elements in the UserMessage/ CollaborationInfo group
- relate a message to the business process the message relates to and the roles that sender
- and receiver perform, or to a technical service. This Usage Profile is intended to be used with
- business processes that are currently being modelled by ENTSOG and EASEE-gas as well as
- future, possibly not yet identified, business processes. For current and future gas business
- 438 processes, ENTSOG maintains and publishes, on its public Web site, a link to a table of
- 439 **Service** and **Action** values to be used in AS4 messages compliant to this Usage Profile (see
- 440 section 2.3.1.2.4).

441

442

443

444

445

446

447

448 449

450

451

452

453

454

455

456

457

- For gas business processes, the value content of **Service** is specified in the ENTSOG AS4 Mapping Table (section 2.3.1.2.4) which MUST be used for AS4 messages carrying specified messages. These values are taken from an EDIG@S process area code list. As not all EDIG@S message exchanges concern TSOs, it may be that not all **Service** values that are needed to fully cover the EDIG@S processes are in the table. The values are contrained to be consistent with [EBMS3], section 5.2.2.8, which requires the values to be a URI if no *type* attribute is present, but does not require the value to be an absolute URI. The example message in section 3 uses the value AO6, which is an EDIG@S code representing Nomination and Matching Processes.
- For services not related to gas business processes, or not related to gas business processes covered by EDIG@S, no convention is defined in or imposed by this Usage Profile. For example, the pre-defined test service (see section 2.3.6) has an absolute Service URI value defined in [EBMS3]. The ENTSOG list (or future versions of it) MAY specify other non-gas business services.
- For gas business processes, the optional type attribute of Service MUST NOT be used. For other services, the use (or non-use) of the *type* attribute on **Service** is not constrained by this Usage Profile.



2.3.1.2.2 Action

The **Action** header identifies an operation or activity in a **Service**.

- For gas business processes in which EDIG@S XML documents are exchanged, ENTSOG provides a value table listing actions (section 2.3.1.2.4). The value for Action in that table for a particular exchange MUST be used in AS4 messages. The example message in section 3 uses the http://docs.oasis-open.org/ebxml-msg/as4/200902/action value, which is the default action defined in section 5.2.5 of the AS4 standard [AS4]. As not all EDIG@S message exchanges concern TSOs, it may be that not all Action values that are needed to fully cover the EDIG@S business processes are in the service metadata table.
- For services not related to gas business processes, and for any (hypothetical future) gas business processes not covered by EDIG@S, no convention is defined in or imposed by this Usage Profile. For example, the pre-defined test service (see section 2.3.6) has an absolute Action URI value defined in [EBMS3].

2.3.1.2.3 Role

- The mandatory AS4 headers **UserMessage/PartyInfo/ {From | To}/Role** elements define the role of the entities sending and receiving the AS4 message for the specified **Service** and **Action**.
 - For gas business processes covered by EDIG@S, the values MUST be set to values specified in the ENTSOG AS4 Mapping Table (section 2.3.1.2.4). For gas business processes, that table will relate to information in the EDIG@S document content. In EDIG@S, the sender and receiver role are expressed as EDIG@S header elements. For example, in an EDIG@S v5.1 Nomination document, these are called issuer_Marketparticipant_marketRole.code of type IssuerRoleType and recipient_Marketparticipant_marketRole.code of type PartyType.
 - For services not related to gas business processes, or services not covered by EDIG@S, no convention is defined in or imposed by this Usage Profile. For example, the ebMS3 test service MUST use the default initiator and responder roles defined in section 5.2.5 of [AS4].

2.3.1.2.4 ENTSOG AS4 Mapping Table

- ENTSOG maintains and publishes, in a machine-processable format, in collaboration with EASEE-gas, the ENTSOG AS4 Mapping Table containing columns for the following values:
 - EDIG@S process category (e.g. A06 Nomination and Matching).
 - EDIG@S XML document schema (e.g. NOMINT).
- Document type element code for the **type** child element of the EDIG@S document root element (e.g. *ANC*).



- Document type value defined for the document type element code in the EDIG@S
 XML schema (e.g. Forwarded single sided nomination).
 - **Service** value to use in an AS4 message carrying the EDIG@S document (configured as the PMode[1].BusinessInfo.Service PMode parameter). For gas industry exchanges, the values identify the gas business services that TSOs provide to each other and to other communication partners.
 - Action value to use in an AS4 message carrying the EDIG@S document (configured as the PMode[1].BusinessInfo.Action PMode parameter). For exchanges that are modelled in a service-oriented approach, the values identify the operations or activities in a service. For exchanges that are not modelled in a service-oriented approach, the default action http://docs.oasis-open.org/ebxml-msg/as4/200902/action specified in the AS4 standard [AS4] will be used.
 - **From/Role** to use in an AS4 message carrying the EDIG@S document (configured as the AS4 PMode.Initiator.Role PMode parameter). This value matches the EDIG@S recipient_Marketparticipant_marketRole.code (e.g. ZSH). Corresponding sender role code value (e.g. Shipper)
 - To/Role to use in an AS4 message carrying the EDIG@S document (configured as the AS4 PMode.Responder PMode parameter). This value matches the EDIG@S issuer_Marketparticipant_marketRole.code (e.g. ZSO). Corresponding receiver role code value (e.g. Transit System Operator)
- Implementations of this profile MUST use the **Service**, **Action**, **From/Role** and **To/Role** values to use specified in this table.
- AS4 Role values MUST indicate business roles. If a Service Provider sends or receives
- 517 messages on behalf of some other organisation (whether in a delegation or impersonation
- mode), the AS4 role values used relates to the business role of that other organisation.
- 519 There is no separate role value for Service Providers.

2.3.1.3 Message Correlation

- 521 AS4 provides multiple mechanisms to correlate messages within a particular flow.
 - 1. UserMessage/MessageInfo/RefToMessageId provides a way to express that a message is a response to a single specific previous message. The RefToMessageId element is used in response messages in Two Way message exchanges. Whether two exchanges in a business process are modelled as a Two Way exchange or as two One Way exchanges is a decision made in the Business Requirements Specification for the business process. In this version of this Usage Profile, all exchanges are considered One Way.
 - 2. **UserMessage/CollaborationInfo/ConversationId** provides a more general way to associate a message with an ongoing conversation, without requiring a message to be a response to a single specific previous message, but allowing update messages to existing conversations from both Sender and Receiver of the original message.



- In this version of this Usage Profile, the following rules shall apply:
 - 1. **UserMessage/MessageInfo/RefToMessageId** MUST NOT be used. The default exchange is the One Way exchange.
 - 2. **UserMessage/CollaborationInfo/ ConversationId** MUST be included in any AS4 message (as it is a mandatory element) with the content as an empty string.
- The **RefToMessageId** and **ConversationId** elements may be used in future versions of this Usage Profile, for example to support request-response interactions.
- **2.3.2 Agreements**

535

536

537

542

543

544

545

546547

548

549

550

551

552

553

554

555

556

557

558

559

560

561 562

563

564

565

566567

- The **AgreementRef** element is profiled as follows:
 - The element MUST be present in every AS4 message.
 - Its value MUST be agreed between each pair of gas industry parties exchanging AS4 messages conforming to this profile.
 - Its value MUST unambiguously identity Sender's X.509 signing certificate and Receiver's X.509 encryption certificate. In other words, if two AS4 messages compliant with this Usage Profile have the same value for this element, they are signed using the same mutually known and agreed signing certificate and their payloads are encrypted using the same mutually known and agreed encryption certificate. This is a deployment constraint on PMode configurations.
 - The attributes *pmode* and *type* MUST NOT be set.

Furthermore:

- It is REQUIRED that for every tuple of <From/Partyld, From/Role, To/Partyld,
 To/Role, Service, Action, AgreementRef> values, a unique processing mode is
 configured. This is another deployment constraint on PMode configurations.
- For a tuple of <From/Partyld, From/Role, To/Partyld, To/Role, Service, Action> values, organisations MAY agree to configure multiple processing modes differing on other PMode parameters such as certificates used, or the URL of endpoints, for different values of AgreementRef. This includes the AS4 test service (see section 2.3.6), meaning two parties can verify that they have consistent and properly PMode configurations and firewalls for a particular agreement by sending each other AS4 test service messages using the corresponding AgreementRef.
- Parties MAY also use different values for AgreementRef to target AS4 gateways in different environments (see section 2.3.7), each having a different gateway endpoint URLs.

Note that according to [EBMS3] the value of **AgreementRef** MUST be a URI because the type attribute is not set. However, ebMS3 does not require the value to be an absolute URI.



568 **2.3.3 MPC**

572

573

574

575

576

577

588

589

590

591

592

593

594

595

596

597

- The ebMS3 optional attribute *mpc* on UserMessage is mainly used to support the Pull feature, which is not used in the current value of this Usage Profile. Therefore, the use of *mpc* is profiled. The attribute:
 - MAY be present in the AS4 UserMessage. If this is the case, it MUST be set to the value http://docs.oasis-open.org/ebxml-msg/ebms/v3.0/ns/core/200704/defaultMPC, which identifies the default MPC, and therefore MUST NOT be set to some other value
 - MAY be omitted from the AS4 UserMessage. This is equivalent to it being present with the default MPC value

578 **2.3.4 Security**

579 This section describes configuration and deployment considerations in the area of security.

580 **2.3.4.1 Network Layer Security**

- This profile is intended to support exchange of AS4 messages using either the public Internet
- or private data networks for communication. When using the public Internet, each
- organisation is individually responsible to implement security measures to protect access to
- its IT infrastructure. Data exchange may use IPv4 or IPv6.
- Organisations SHOULD use firewalls to restrict incoming or outgoing message flows to
- 586 specific IP addresses, or address ranges. This prevents unauthorised hosts from connecting
- to the AS4 communication server. Organisations therefore:
 - MUST use static IP addresses (or IP address ranges) for inbound and outbound AS4 HTTPS connections.
 - MUST communicate all IP addresses (or IP address ranges) used for outgoing and incoming connections to their trading partners, also covering addresses of any passive nodes in active-passive clusters. Note that the address of the HTTPS endpoint which an AS4 server is to push messages to or pull messages from MAY differ from the address (or addresses) used for outbound connections.
 - MUST notify their trading partners about any IP address changes sufficiently in advance to allow firewall and other configuration changes to be applied.

2.3.4.2 Transport Layer Security

- The Transport Layer Security settings defined in section 2.2.6.1 MAY be implemented in the
- AS4 communication server but TLS MAY also be offloaded to a separate infrastructure
- 600 component (such as a firewall, proxy server or router). In that case, the recommendations
- on TLS version and cipher suites of 2.2.6.1 MUST be addressed by that component.
- The X.509 certificate used by such a separate component MAY follow the requirements of
- section 2.3.4.4, but this is NOT REQUIRED.



- The TLS cipher suites recommended in section 2.2.6.1 are supported in recent versions of
- TLS toolkits and which therefore are available for use. Support for these suites is
- 606 RECOMMENDED. Whether or not less secure cipher suites (which are only recommended for
- legacy applications) are allowed is a local policy decision.
- This profile does NOT REQUIRE the use of client authentication. Client authentication MAY
- be a requirement in the networking policy of individual organisations that the AS4
- deployment needs to meet, but is NOT RECOMMENDED.

611 2.3.4.3 Message Layer Security

613

614

615 616

617

621

624

628

629

631

632

633

634

- The following parameters control configuration of security at the message layer:
 - The **PMode[1].Security.X509.Signature.Certificate** parameter MUST be set to a value matching the requirements specified in section 2.3.4.4.
 - The **PMode[1].Security.X509.Encryption.Certificate** parameter MUST be set to a value matching the requirements specified in section 2.3.4.4.

2.3.4.4 Certificates and Public Key Infrastructure

- In this Usage Profile, X.509 certificates are used to secure both Transport Layer and Message Layer communication. Requirements on certificates can be sub-divided into three groups:
- General requirements;
 - Requirements for Transport Layer Security;
- Requirements for Message Layer Security.
- The following general requirements apply to all certificates:
 - A three year validity period for end entity certificates is RECOMMENDED.
- Guidance on size for RSA public keys for future system use indicates a key size of
 2048 bits [BSIALG] or even 3072 bits [ENISAAKSP] is appropriate. Keys with size less
 than 2048 bits MUST NOT be used.
 - The signature algorithm used to sign public keys MUST be based on at least the SHA-256 hashing algorithm.
- The following additional requirements apply for certificates for Transport Layer Security:
 - TLS server certificates for use in production environments MUST be issued by a Certification Autority (CA). This CA SHOULD meet the requirements specified in [EN 319 411-1].
 - No additional requirements are placed on TLS client certificates.
- The following additional requirements apply for certificates for Message Layer Security:
- The Message Layer Security certificates for use in production environments MUST be issued by a Certification Authority (CA).



641

642

643

644

645

646

647

648

649

650

651

652

653

- Organisations MAY use certificates issued by EASEE-gas.
 - Use of certificates issued by another Certification Authority is subject to review by ENTSOG. The issuing CA SHOULD meet the "Normalised" Certificate Policy requirements specified in [EN 319 411-3]. A sample certificate profile is provided in section 2.3.4.5. It follows the EASEE-gas convention of including the party EIC code (see section 2.3.1.1) as value for the Common Name.
 - The type of certificates MUST be certificates for organisations, for which proof of identity is required (often referred to as "Class 2" certificates).

B2B document exchange typically occurs in a community of known entities, where communication between parties and counterparties is secured using pre-agreed certificates. Such an environment is different from open environments, where certificates establish identities for (possibly previously unknown) entitities and Certification Authorities play an essential role to establish trust. Entities MUST proactively notify all communication partners of any updates to certificates used, and in turn MUST process any certificate updates from their communication partners. This concerns both regular renewals of certificates at their expiration dates and replacements for revoked certificates.

Organisations MAY also use Certificate Revocation Lists (CRL) or the Online Certificate Status Protocol (OCSP). Individual companies should assess the potential impact on the availability of the AS4 service when using such mechanisms, as their use may cause a certificate to be revoked automatically and messages to be rejected.

658 2.3.4.5 Certificate Profile

This section defines a profile for X.509 certificates to secure AS4 communication. This profile is consistent with the EASEE-gas certificate profile. For specific requirements, see [ENISAAKSP] and [TS119312].

662 **2.3.4.5.1** Key Size

Entity	Algoritm	Keylength
Root-CA	RSA	Dependent on maximum lifetime of certificate:
Sub-CA	RSA	For 3 years: minimum of 2048 bits For 6 years: minimum of 3072 bits For 10 years: minimum of 4096 bits
End-Entities	RSA	Minimum of 2048 bits, assuming a maximum lifetime of 3 years for end entity certificates.

663 **2.3.4.5.2** Key Algorithm

Entity	Signing Algoritm	O.I.D.
Root-CA	sha256WithRSAEncryption	1.2.840.113549.1.1.11
Sub-CA	sha256WithRSAEncryption	1.2.840.113549.1.1.11



 · ·		
End-Entities	sha256WithRSAEncryption	1.2.840.113549.1.1.11

664 **2.3.4.5.3** Naming

665

The following example uses the ENTSOG name as CA. This is only provided as an illustration.

666 ENTSOG does not currently intend to become a Certification Authority.

Entiteit	Example Value	Comments
Root-CA	C=BE	ISO country code (ISO 3166)
	o=ENTSOG	Name of the Organisation
	CN=ENTSOG CA	Name of the CA
Sub-CA	C=	ISO country code (ISO 3166)
	O=	Name of the Organisation
A	OU=	Name of the organisational unit
	CN=	Name of the sub-CA

667 **2.3.4.5.4** *Certificate Body*

Certificate Component	Example Value	Presence	Comments
Certificate		М	
TBSCertificate		М	
Version	v3	М	X.509 version 3 is usually required.
serialNumber	Unique number	M	A unique CA generated number
Signature		М	The calculated signature (for instance the sha2 value encrypted with RSA key with length 4096)
validity.notBefore	Date	M	The start date of the certificate
validity.notAfter	Date	M	The end date of the certificate, at most 3 years after the start date (for end-entities).
issuer.countryName	BE	М	The country code of the country where the CA resides (ISO 3166)
issuer.organisationName	ENTSOG	М	Example, if ENTSOG is the CA
issuer.commonName	ENTSOG CA	M	Example, if ENTSOG is the CA
subject.countryName	BE	M	ISO country code (ISO 3166)
subject.organisationName	Fluxys	M	Name of member organisation
subject.organisationUnit			Not applicable
subject.serialNumber	Unique number	М	A unique CA generated number
subject.commonName	EIC code	M	Preferrably the EIC code. Depends on what the CA allows.
subjectPublicKeyInfo.Algor ithm	RsaEncryption	М	The encryption algorith, at least RSA.
subjectPublicKeyInfo.Subjec			The public key of the subject.



tPublicKey			
Extensions		М	
signatureAlgorithm	sha2WithRSAEncryption	M	At least SHA-2 is required. SHA-1 is not allowed.
signatureValue	Signature of ENTSOG CA	M	The digital signature value.

2.3.4.5.5 Extensions Signing and Encryption End Entities

Extension Name	Ref RFC 5280	Sign end entity	Encrypt end entity	TLS Client / Server end entity	Comments
AuthorityKeyIdentifier	4.2.1.1	М	М	М	
keyldentifier		х	Х	Х	
authorityCertIssuer		М	М	М	
authorityCertSerialNumber		М	М	М	
SubjectKeyldentifier	4.2.1.2	М	М	М	
subjectKeyldentifier		М	М	М	
KeyUsage	4.2.1.3	MC	MC	MC	
digitalSignature		М	х	М	
nonRepudiation		М	x	x	Recommended; note that some CAs limit this extension to
			000 Hz 72 000 000		qualified certificates for natural persons. In WS-Security the certificate is used to encrypt a symmtric encryption key; it is not used directly to encrypt message data.
keyEncipherment		x	M	M	
dataEncipherment		х	X	x	
keyAgreement	E	х	х	М	
keyCertSign		х	х	Х	Only for CA root and sub-CA certificates.
cRLSign	-//	х	х	Х	Only for CA CRL publishing.
encipherOnly		х	х	х	
decipherOnly		х	х	х	
CertificatePolicies	4.2.1.4	х	х	х	
PolicyMappings	4.2.1.5	х	х	х	
SubjectAltName	4.2.1.6	х	х	Х	



Extension Name	Ref RFC 5280	Sign end entity	Encrypt end entity	TLS Client / Server end entity	Comments
otherName					TRUE if applicable.
otherName.type-id					OID = 1.3.6.1.4.1.311.20.2.3 Preferrably the subjectserialnumber followed by ENTSOG serialnumber
IssuerAltName	4.2.1.7	х	х	х	
SubjectDirectoryAttributes	4.2.1.8	х	Х	х	
BasicConstraints	4.2.1.9	М	М	М	
CA		False	False	False	Only TRUE in case of a CA root or sub-CA certificate.
PathLenConstraint		х	х	х	
NameConstraints	4.2.1.10	х	х	х	
AuthorityInfoAccess		М	М	М	The URL of the OCSP responder.
PolicyConstraints	4.2.1.11	х	х	х	
ExtKeyUsage	4.2.1.12	х	х	М	See next table.
CRLDistributionPoints	4.2.1.13	х	х	х	The URL of the CRL.
InhibitAnyPolicy	4.2.1.14	X	X	X	
FreshestCRL	4.2.1.15	x	х	Х	
privateInternetExtensions	4.2.2	х	х	Х	

2.3.4.5.6 Extended Key Usage

Extended Key Usage OID	Ref RFC 5280	TLS Client / Server end entity
id-kp-clientAuth	4.2.1.12	M
id-kp-serverAuth	4.2.1.12	M

671 **2.3.4.5.7** Certificate Lifetime

Entity	Maximum Period	Start Refresh
Root-CA	15 years	2 years before
Sub-CA	10 years	1 year before
End Entities	3 years	6 months before



2.3.5 Message Payload and Flow Profile

A single AS4 UserMessage MUST reference, via the *PayloadInfo* header, a single structured business document and MAY reference one or more other (structured or unstructured) payload parts. The business document is considered the "leading" payload part for business processing. Any payload parts other than the business document are not to be processed in isolation but only as adjuncts to the business document. Business document, attachments and metadata MUST be submitted and delivered as a logical unit. The format of the business document SHOULD be XML, but other datatypes MAY be supported in specific business processes or contexts.

For each business process, the Business Requirement Specification specifies the XML schema definition (XSD) that the business document is expected to conform to.

- In case the Action is set to the AS4 default action (see section 2.3.1.2.2) and the exchanged business document is an EDIG@S XML document, for the business document part a Property MUST be included in the PartProperties with a name EDIGASDocumentType set to the same value as the top-level type element in the EDIG@S XML document, which is of type DocumentType. The mapping from a pair of From/PartyId element and EDIGASDocumentType property values to XSDs MUST be agreed and unique, allowing Receivers to validate XML documents using a specific (version of an) XML schema for a particular receiver and document type.
- The part property EDIGASDocumentType MUST NOT be used with payloads that are not EDIG@S XML business documents.

In case the **Action** is not set to the AS4 default action, the mapping from **Service** and **Action** value pairs to XSDs MUST be unique, allowing Receivers to validate XML documents using a specific XML schema.

Some gas data exchanges are traditional batch-scheduled exchanges that can involve very large payloads. The trend in the industry towards service-oriented and event-driven exchanges is leading to more, and more frequent, exchanges, with smaller payloads per exchange. It is expected that the vast majority of payloads will be less than 1 MB in size (prior to compression), with rare exceptions up to 10 MB. The number of messages exchanged over a period, their distribution over time and the peak load/average load ratio, are dependent on business process and other factors. Parties MUST take peak message volumes and maximum message size into account when initially deploying AS4. Parties SHOULD also monitor trends in message traffic for existing processes and anticipate any new business processes being deployed (and the expected increases in message and data volumes), and adjust their deployments accordingly in a timely manner.

In practice, there are limitations on the maximum size of payloads that business partners can accept. These limitations may be caused by capabilities of the AS4 message product, or by constraints of the business application, internal middleware, storage or other software or hardware. When designing business processes and document schemas, and when generating content based on those schemas, these requirements SHOULD be taken into account. In particular, business processes in which large amounts of data are exchanged and



- the business applications supporting these processes SHOULD be designed such that data can be exchanged as a series of related messages, the payload size of each of which does not
- exceed 10 MB, rather than as a single message carrying a single large payload that could
- 717 potentially be much larger.

718 2.3.6 Test Service

721

722

723

724

- Section 5.2.2 of [EBMS3] defines a server test feature that allows an organisation to "Ping" a communication partner. The feature is based on messages with the values of:
 - UserMessage/CollaborationInfo/Service set to http://docs.oasis-open.org/ebxmlmsg/ebms/v3.0/ns/core/200704/service
 - **UserMessage/CollaborationInfo/Action** set to http://docs.oasis-open.org/ebxml-msg/ebms/v3.0/ns/core/200704/test.
- 725 This feature MUST be supported so that business partners can perform a basic test of the
- 726 communication configuration (including security at network, transport and message layer,
- and reliability) in any environment, including the production environment. This functionality
- 728 MAY be supported as a built-in feature of the AS4 product. If not, a PMode MUST be
- 729 configured with these values. The AS4 product MUST be configured so that messages with
- these values are not delivered to any business application.

731 2.3.7 Environments

- 732 B2B data exchange solutions are part of the overall IT service lifecycle, in which different
- 733 environments are operated (typically in parallel) for development, test, pre-production (in
- 734 some companies referred to as "acceptance environments" or "QA environments") and
- 735 production. Development and test are typically internal environments in which trading
- 736 partners are simulated using stubs. When exchanging messages between organisations (in
- either pre-production or production environments), they must target the appropriate
- 738 environment. In order to prevent a configuration error from causing non-production
- 739 messages to be delivered to production environments or vice versa, organisations SHOULD
- 740 configure processing modes at message handlers so that messages from one type of
- 741 environment cannot be accepted inadvertently by a different type of environment.

742



743 **3 Example**

744

745

746

747

748

The following non-normative example is included to illustrate the structure of an AS4 message conforming to this profile, for a hypothetical http://docs.oasis-open.org/ebxml-msg/as4/200902/action action invoked by a hypothetical shipper 21X-EU-A-X0A0Y-Z on a hypothetical service *A06* exposed by a hypothetical transmission system operator 21X-EU-B-POQOR-S. The detailed contents of the *wsse:Security* header is omitted.

```
POST /as4handler HTTP/1.1
               Host: receiver.example.com:8893
               User-Agent: Turia
               \texttt{Content-Type: multipart/related; start="<f8df1904-a6b9-422b-8239-6a971838503f@sender.example.com>"; and the start is a start is a start is a start is a start in the star
               boundary= "c5bae1842d1e"; type="application/soap+xml"
               Content-Length: 472639
               Content-Id: <f8df1904-a6b9-422b-8239-6a971838503f@sender.example.com>
               Content-Type: application/soap+xml; charset="UTF-8"
                <S12:Envelope xmlns:S12="http://www.w3.org/2003/05/soap-envelope"
                 xmlns:wsse="http://docs.oasis-open.org/wss/2004/01/oasis-200401-wss-wssecurity-secext-1.0.xsd"
                 xmlns:wsu="http://docs.oasis-open.org/wss/2004/01/oasis-200401-wss-wssecurity-utility-1.0.xsd"
                 xmlns:eb3="http://docs.oasis-open.org/ebxml-msg/ebms/v3.0/ns/core/200704/">
                       <eb3:Messaging wsu:Id=" 18f85fc2-a956-431e-a80e-09a10364871b">
                           <eb3:UserMessage>
                                <eb3:MessageInfo>
                                      <eb3:Timestamp>2016-04-03T14:49:28.886Z</eb3:Timestamp>
                                      <eb3:MessageId>2016-921@5209999001264.example.com</eb3:MessageId>
                                </eb3:MessageInfo>
                                <eb3:PartvInfo>
                                      <eb3:From>
                                           <eb3:PartyId>21X-EU-A-X0A0Y-Z</eb3:PartyId>
                                            <eb3:Role>ZSH</eb3:Role>
                                      </eb3:From>
                                      <eb3:To>
                                          <eb3:PartyId>21X-EU-B-P0Q0R-S</eb3:PartyId>
                                           <eb3:Role>ZSO</eb3:Role>
                                      </eb3:To>
                                </eb3:PartyInfo>
                                <eb3:CollaborationInfo>
                                      <eb3:AgreementRef>2016-3</eb3: AgreementRef>
                                      <eb3:Service>A06</eb3:Service>
                                      <eb3:Action> http://docs.oasis-open.org/ebxml-msg/as4/200902/action</eb3:Action>
                                      <eb3:ConversationId>2016-921</eb3:ConversationId>
                                </eb3:CollaborationInfo>
                                <eb3:PavloadInfo>
                                  <eb3:PartInfo href="cid:0b960692-a3c6-4e85-80da-36009d3ae043@sender.example.com">
                                      <eb3:PartProperties>
                                          <eb3:Property name="MimeType">application/xml</eb3:Property>
                                          <eb3:Property name="CharacterSet">utf-8</eb3:Property>
                                          <eb3:Property name="CompressionType">application/gzip</eb3:Property>
                                          <eb3:Property name="EDIGASDocumentType">01G</eb3:PartProperties>
                                  </eb3:PartInfo>
                              </eb3:PayloadInfo>
                           </eb3:UserMessage>
                       </eb3:Messaging>
                       <wsse:Security xmlns:wsse="http://docs.oasis-open.org/wss/2004/01/oasis-200401-wss-wssecurity-</pre>
                          xmlns:wsu="http://docs.oasis-open.org/wss/2004/01/oasis-200401-wss-wssecurity-utility-
               1.0.xsd">
                          <!-- details omitted -->
                       </wsse:Security>
                   </S12:Header>
                   <S12:Body wsu:Id=" b656ef2c-516"/>
               </S12:Envelope>
                --c5bae1842d1e
               Content-Id: <0b960692-a3c6-4e85-80da-36009d3ae043@sender.example.com>
               Content-Type: application/octet-stream
```



814

Content-Transfer-Encoding: binary

BINARY CIPHER DATA

--c5bae1842d1e--





815 **4** Revision History

Revision	Date	Editor	Changes Made	
v0r1	2013-10-29	PvdE	First Draft for discussion	
V0r2	2013-11-18	PvdE	 Textual updates from discussions at F2F 2013-11- 04. 	
			• Improved separation of the AS4 feature set (chapter 2.2) and the usage profile (2.3). For the feature set the audience are vendors and for the usage profile users/implementers.	
			 Provided guidance for TLS based on ENISA and other guidelines (section 2.2.6.1). 	
			 Provided guidance on WS-Security based on ENISA guidelines, advice from XML Security experts (section 2.2.6.2). 	
			Added test service (section 2.3.6).	
			Added support for CL3055 (section 2.3.1.1).	
			• Guidance on correlation is now mentioned as an option only, leaving choice between document-oriented and service-oriented exchanges (section 2.3.1.3).	
			More guidance on certificates (section 2.3.4.4).	
4			Added a section on environments (section 2.3.7).	
			Added an example message (section 3).	
			 Values to be confirmed: five minutes for retries (section 2.2.5), 10 MB total payload size (section 2.3.5) 	
V0r3	2013-11-29	PvdE	Textual updates from F2F on 2013-11-21.	
			Added messaging model diagram (section 2.2.1).	
			 Add note that Pull is not required to summary (section 2.2) 	
			 Added a diagram of AS4 message structure (section 2.2.3). 	
			All payloads are carried in separate MIME parts;	



	T	1	
			no support for external payloads; renamed from "attachments" to "payloads" (section 2.2.3.2).
			The reference to TLS cipher suites is more general (section 2.2.6.1).
			Simplified party identifiers, only EIC codes are allowed (section 2.3.1.1).
			• ENTSOG will publish Service/Action info (section 2.3.1.2).
			Guidance on correlation is left to business processes (section 2.3.1.3).
			• Client authentication not recommended (section 2.3.4.2).
			 No preferred CA; state the 3072 is for future applications (section 2.3.4.4).
			• The test service is now in the Usage Profile as it can be provided via configuration (section 2.3.6).
			• The section on separating environments is simplified (section 2.3.7).
			The usage profile on reliable messaging is removed.
			Fixed reference to BSI TLS document (section 5).
V0r4	2013-12-04		Updates based on discussions at F2F, 2013-12-03
			Disclaimer added.
			In 2.2.1, explained Sender-Receiver concepts are orthogonal to Initiator-Responder.
			Updated guidance on payload size.
			Added RFC 6176 reference.
			Improved wording on environments.
			Anonymous EIC codes in example.
V0r5	2013-12-06	PvdE	Draft finalized in team teleconference.
V0r6	2014-02-14	PvdE,	Updates based on team teleconference
		EJvN	Generalized title of 2.3.4.4 and updated content to reflect the new appendix on certificate



			 requirements. Added reference to [BSIALG]. Added discussion on key transport algorithms. Updated AES encryption from to
			http://www.w3.org/2001/04/xmlenc#aes128-cbc to http://www.w3.org/2001/04/xmlenc#aes128- gcm following [XMLENC1].
V0r7	2014-04-22	PvdE	 ENISA comments: In 2.3.4.1, change use of firewalls from MAY to SHOULD. New section 2.2.7 which recommends IPv6.
V0r8	2014-07-28	PvdE	 The AES-GCM encryption URI is identified using http://www.w3.org/2009/xmlenc11#aes128-acm. Moved the certificate profile into the Usage Profile section. Minor editorial changes.
V0r9	2014-07-30	PvdE	Fixed header dates. Accepted all changes to fix Microsoft Word change track formatting errors.
V1r0	2014-09-22	JDK	Remove "draft" and "not for implementation". Add reference to PoC in introduction.
V1r1	2015-03-05	PvdE	 New draft V1r1 incorporating first updates for 2015: Updates on Role, Service, Action based on meeting of 2015-02-17 (section 2.3.1.2). Message identifiers to be universally unique (2.2.3.1). Updated the example in section 3 accordingly.
			 New profiling for AgreementRef, in support of certificate rollover (section 2.2.3.1 and 2.3.2). No need to be able to set MessageId, RefToMessageId and ConversationId as we're not using them (section 2.2.3.1).



		1	
V1r2	2015-03-09	JM, PvdE	Service and Action in example are changed to their coded values.
			Corrected the current EDIG@S version to 5.1.
			Various spelling corrections.
			 Profiling for MPC (another feature that is not used currently).
			 Added missing AgreementRef in message example.
			Changed year in timestamps in example to 2016.
			• In section 2.2.1, the requirement to support Two Way MEPs no longer makes sense as it is inconsistent with the profiling of 2.3.1.3, which says that <i>RefToMessageId</i> is not used. Added a note that it may be added in the future.
V1r3	2015-03-18	PvdE	Accepted all changes up to and including v1r2 for ease of review.
			Added more clarification on Communication vs Business partners.
			Changed language on mapping table to not preclude that a future version of the table may be maintained somewhere else/by someone else.
			Removed the BRS reference from the mapping table column list.
		II.	 Added some comments on the relation (degree of overlap) between EDIG@S process categories and ENTSOG Service/Action values.
			 Added some text for a change (to be confirmed) from using EDIG@S process category names instead of category numbers, and from using Document Type names instead of Document Type code, and of Role names instead of Role codes. These are marked as comments and to be processed before finalizing the document.
V1r4	2015-03-24	PvdE	 In Service example, add a prefix <u>http://entsog.eu/services/EDIG@S/</u> to indicate



			that a Service is based on an EDIG@S service category.
V1r5	2015-04-02	PvdE	 Accepted all changes up to v1r4 for readability. Updates based on conference call of 2015-04-01 In section 2.3.5, introduced the EDIGASDocumentType property and added further profiling of the PartInfo element. Renamed the Service Metadata Mapping Table to ENTSOG AS4 Mapping Table. Introduced the AS4 default action. Changed the example in section 3 to use agreed values. Clarified that roles are business roles in 2.3.1.2.4. In 2.3.5, allowed XSDs to be agreed not just per Service/Action, but also for a partner.
V1r6	17/04/15	JM	 Accepted some formatting changes and corrected some small editorial errors.
V1r7	20/04/15	JM	Accepted all changes
V1r8	19/05/15	PvdE	New section 2.2.8 on configuration management.
V1r9	26/5/15	PvdE	Update on certificate requirements
V1r10	2/6/15	PvdE	The part property "EDIGASDocumentType" was replaced by an incorrect value in the message example in section 3.
V1r11	09/06/15	JM	 Updated Service Field in message example with EDIG@S Code
V1r12	15/06/15	PvDE/JM	Improved discussion of Entsog AS4 Mapping Table
			Editorial clean up
			 Updated reference to Network Code to the Commission Regulation 2015/703.
			Removed a reference to an unpublished



				overview of certificate standards and requirements.
			•	Updated Agreement Update reference to ebCore Working Draft.
V2r0	17/06/15	JM	•	Revised to Version number to 2 for publication



816	5	<u>Refere</u>	<u>nces</u>
817			
818 819	[AE	S]	Advanced Encryption Standard. FIPS 197. NIST, November 2001. http://csrc.nist.gov/publications/fips/fips197/fips-197.pdf
820 821	[AS4]		AS4 Profile of ebMS 3.0 Version 1.0. OASIS Standard, 23 January 2013. http://docs.oasis-open.org/ebxml-msg/ebms/v3.0/profiles/AS4-profile/v1.0/
822 823 824	[AU]	ebCore Agreement Update Schema. OASIS ebCore Technical Committee Working Draft. https://www.oasis-open.org/committees/document.php?document_id=55825
825 826 827 828	[BSI	ALG]	Entwurf Algorithmenkatalog 2014. Bundesamt für Sicherheit in der Informationstechnik (BSI). Bonn, 11 Oktober 2013. https://www.bsi.bund.de/SharedDocs/Downloads/DE/BSI/ElekSignatur/Algorithmenkatalog Entwurf 2013.pdf? blob=publicationFile.
829 830 831 832 833	[BSI	TLS]	Mindeststandard des BSI nach § 8 Abs. 1 Satz 1 BSIG für den Einsatz des SSL/TLS-Protokolls in der Bundesverwaltung. Bundesamt für Sicherheit in der Informationstechnik (BSI). Bonn, 08 Oktober 2013. https://www.bsi.bund.de/SharedDocs/Downloads/DE/BSI/Mindeststandards/Mindeststandard BSI TLS 1 2 Version 1 0.pdf
834 835	[CA	M]	Business Requirements Specification for the Capacity Allocation Mechanism (CAM) Network Code. Draft Version 0 Revision 05 – 2012-10-05.
836 837	[CEI	M]	Certificate Exchange Messaging for EDIINT. Expired Internet-Draft. https://tools.ietf.org/html/draft-meadors-certificate-exchange-14 .
838 839 840 841	[CR	2015/703	3] COMMISSION REGULATION (EU) 2015/703 of 30 April 2015 establishing a network code on interoperability and data exchange rules. http://eur-lex.europa.eu/legal-content/EN/TXT/?uri=uriserv:OJ.L .2015.113.01.0013.01.ENG
842 843 844	[EBI	MS3]	OASIS ebXML Messaging Services Version 3.0: Part 1, Core Features. OASIS Standard. 1 October 2007. http://docs.oasis-open.org/ebxml-msg/ebms/v3.0/core/os/
845	[ED	IG@S]	EASEE-gas EDIG@S. Version 5.1. http://www.EDIG@S.org/version-5/
846 847	[EG	CDN]	Common Data Network. EASEE-gas Common Business Practice 2007-002/01. http://easee-gas.eu/docs/cbp/approved/CBP2007-002-01 DataNetwork.pdf
848 849 850	[EG	MTP]	Message Transmission Protocol. EASEE-gas Common Business Practice 2007-001/01. http://easee-gas.eu/docs/cbp/approved/CBP2007-001-01 MessageTransmissionProtocol.pdf
851 852	[EIC	:]	ENTSOG. Energy Identification Coding Scheme (EIC) for natural gas transmission. Party Codes. http://www.entsog.eu/eic-codes/eic-party-codes-x



853 854 855 856 857 858	EN 319 411	-1] Draft European Standard. Electronic Signatures and Infrastructures (ESI); Policy and security requirements for Trust Service Providers issuing certificates; Part 1: Policy requirements for Certification Authorities issuing web site certificates, v0.0.4, 2013-11. http://docbox.etsi.org/esi/Open/Latest_Drafts/prEN-319411-1v004-Policy-req-for-CA-issuing-website-cert-STABLE-DRAFT.pdf
859 860 861 862 863 864	[EN 319 411	-3] European Standard. Electronic Signatures and Infrastructures (ESI); Policy and security requirements for Trust Service Providers issuing certificates; Part 3: Policy requirements for Certification Authorities issuing public key certificates, v1.1.1, 2013-01. (Formerly [ETSI TS 102 042]) http://www.etsi.org/deliver/etsi EN/319400 319499/31941103/01.01.01 60/EN 31941103v010101p.pdf
865 866 867	[ENISAAKSP]	Algorithms, Key Sizes and Parameters Report 2013 recommendations version 1.0 – October 2013. ENISA. http://www.enisa.europa.eu/activities/identity-and-trust/library/deliverables/algorithms-key-sizes-and-parameters-report
868 869	[NOM]	Business Requirements Specification for the Nomination (NOM) Network Code. Draft Version 0 Revision 9 – 2013-06-04.
870 871	[OSSLTLS]	OpenSSL TLS 1.2 Cipher Suites. http://www.openssl.org/docs/apps/ciphers.html#TLS v1 2 cipher suites.
872 873	[RFC2119]	A. Ramos. Key words for use in RFCs to Indicate Requirement Levels. IETF RFC 2119. January 1998. http://www.ietf.org/rfc/rfc2119.txt
874	[RFC2822]	P. Resnick. Internet Message Format https://tools.ietf.org/html/rfc2822
875 876	[RFC5246]	T. Dierks et al. The Transport Layer Security (TLS) Protocol Version 1.2. IETF RFC 5246. August 2008. http://tools.ietf.org/html/rfc5246
877 878	[RFC6176]	S. Turner et al. Prohibiting Secure Sockets Layer (SSL) Version 2.0. RFC 6176. March 2011. http://tools.ietf.org/html/rfc6176
879 880	[RFC6555]	D. Wing et al. Happy Eyeballs: Success with Dual-Stack Hosts. http://tools.ietf.org/html/rfc6555
881 882 883	[TLSSP]	Transport Layer Security (TLS) Parameters. Last Updated 2013-10-03. http://www.iana.org/assignments/tls-parameters/tls-parameters.xml#tls-parameters-4
884 885 886 887	[TS119312]	ETSI TS 119 312 V1.1.1 Electronic Signatures and Infrastructures (ESI); Cryptographic Suites. http://www.etsi.org/deliver/etsi-ts/119300-119399/119312/01.01.01-60/ts-119312v010101p.pdf
888 889 890	[WSSSMS]	OASIS Web Services Security: SOAP Message Security Version 1.1.1. OASIS Standard, May 2012. http://docs.oasis-open.org/wss-m/wss/v1.1.1/wss-SOAPMessageSecurity-v1.1.1.doc



891 892 893	[WSSSWA]	OASIS Web Services Security: Web Services Security SOAP Message with Attachments (SwA) Profile Version 1.1.1. OASIS Standard, May 2012. http://docs.oasis-open.org/wss-m/wss/v1.1.1/wss-SwAProfile-v1.1.1.doc
894 895 896 897	[WSSX509]	OASIS Web Services Security: Web Services Security X.509 Certificate Token Profile Version 1.1.1. OASIS Standard, May 2012. http://docs.oasis-open.org/wss-m/wss/v1.1.1/wss-x509TokenProfile-v1.1.1.doc
898 899	[XMLDSIG]	XML Signature Syntax and Processing (Second Edition). W3C Recommendation 10 June 2008. http://www.w3.org/TR/2008/REC-xmldsig-core-20080610
900 901	[XMLDSIG1]	XML Signature Syntax and Processing Version 1.1. W3C Recommendation 11 April 2013. http://www.w3.org/TR/xmldsig-core1/
902 903	[XDSIGBP]	XML Signature Best Practices. W3C Working Group Note 11 April 2013. http://www.w3.org/TR/2013/NOTE-xmldsig-bestpractices-20130411/
904 905	[XMLENC]	XML Encryption Syntax and Processing. W3C Recommendation 10 December 2002. http://www.w3.org/TR/xmlenc-core/
906 907	[XMLENC1]	XML Encryption Syntax and Processing Version 1.1. W3C Recommendation 11 April 2013. http://www.w3.org/TR/xmlenc-core1/
908		